



# FUND FACT SHEET as of 31st AUG 2015

# **Market Commentary**



# **Equity Markets**

Index	Return
Sensex	26283.1 (-6.96%)
Nifty	7971.3 (-7.00%)
CNX Midcap	13059.1 (-4.87%)

# **Performance**

- The market had one the worst months in some time with a correction of 7% for the month and also reaching a intraday low of 7680 on 25<sup>th</sup> of August
- The sharp devaluation in the equity markets started from the 21<sup>st</sup> of August as the fears that the slowdown in China was far worse than believed
- India VIX increased significantly in the last week of august reaching a peak of 33 on 25<sup>th</sup> almost doubling in a short span of 2 days indicating high volatility
- The trigger for the sharp correction in all global markets started with the Chinese yuan devaluation.
   China devaluing its currency by close to 4 % in a period of 3 days triggered fears in all emerging economies
- August observed massive FII outflow to the tune of 17000 Crore
- Overall the best performing index was IT with CNX IT remaining unchanged for the month due to the dollar strength

#### **Economy**

- The inflation numbers came in at 3.78% for Jun compared to 5.40% for May, below expectations
- The PMI number for Manufacturing at 52.7 was higher than May and services expanded after contraction for two months with PMI of 50.8
- The IIP numbers came in at 3.8% higher than 2.7% of May. The consumer demand showed some improvement indicated by the auto sales increasing marginally

# Outlook

- The markets will continue to depend on global factors rather than local factors for the month of Sep with major US FED meeting and jobs data coming up.
- We expect high volatility to last till the Fed meeting planned for Sep 17
- We expect Nifty to have a downward trend for the month trading between the levels of 7400 to 8000

# **Debt Markets**

	Change
IGB 7.72 (Yield %)	7.78 (-2bps)
IGB 8.40 (Yield %)	7.95 (-3bps)
INR/USD (Rs)	66.48(-3.4%)

# Performance:

- This month continued to be better for the debt market as the market yields improved by another 4-5 bps midway of August however FII outflows at end of the month put the net change to 2 bps
- RBI in its August policy meet did not change policy rates, but gave indications that with supportive data, the could be scope for further cut in policy rates
- In spite of the continued weak monsoons, inflation was lower than market expectations on the back of improved food stock control by the government
- The OIS as well as the yields indicated market pricing in further rate cuts for the September 29<sup>th</sup> RBI policy meeting
- The rupee sharply devalued on back of the China devaluation. INR reached levels of ~66 last seen in 2013 during taper tantrum
- Global fears surrounding slowdown in China led to FII outflows of ~600 Cr in the debt segment

# **Liquidity**

- The liquidity conditions continued to remain loose for the month of August. The total LAF lending by the banks to central banks increased from Rupees 88 Billion to 237 Billion Rupees
- The excess liquidity helped keep the short term yields low as government security demand increased
- The call rates stayed low in the month with average rates of 7.08% indicating higher liquidity in the system

# **Outlook**

- The most important concern for the debt market will be the September 29<sup>th</sup> policy meeting as the investors will look to RBI to further help a stuttering economy
- We expect the yields to be lower a bit on back of the expectations of further rate cut. We see benchmark 10 year yields trading in the range of 7.60%-7.80%



# **Group Bond Fund**

\*Fund Fact Sheet as on 31st August 2015.

#### **Fund Objective**

To provide relatively safer and less volatile investment option mainly through debt instruments and accumulation of income through investment in fixed income securities. To provide accumulation of income through investment in various fixed income securities. The Fund seeks to minimize risk by maintaining a suitable balance between return, safety and liquidity.

#### **Fund Information**

SFIN No.	ULGF00305/09/11GFBond147	
Launch Date	25-Jan-13	
Face Value	10	
Risk Profile	Low to medium	

# NAV (Net Asset Value)



Period	3 Month	6 Month	1 Year	2 Year	Inception
Fund Return	1.9%	2.9%	13.1%	11.7%	10.2%
Benchmark	1.9%	3.4%	12.1%	11.9%	8.6%

Benchmark: Crisil Composite Bond Fund Index

- Returns less than or equal to one year are absolute returns. Return greater than one year are in term of compounded annualised growth rate (CAGR).
- Past Performance is not indicative of future performance.

#### **Fixed Income Portfolio Maturity**

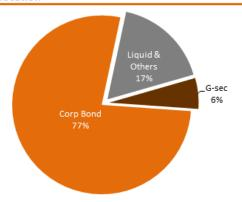


<sup>\* %</sup> of fixed income investment

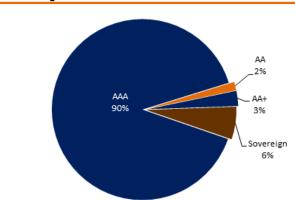
#### **Asset Allocation Pattern**

Equity and Equity related Instruments	0%
Debt and Money market Instruments	100%

#### **Asset Allocation**



# **Debt Rating Profile**



\* % of fixed income investment



#### **Group Balancer Fund**

\*Fund Fact Sheet as on 31st August 2015.

#### **Fund Objective**

To provide a balanced investment choice through a large part of funds into debt investments & a small part going to equities to enhance

#### **Fund Information**

SFIN No.	ULGF00205/09/11GFBalancer147	
Launch Date	25-Jan-13	
Face Value	10	
Risk Profile	Medium to High	

#### NAV (Net Asset Value)

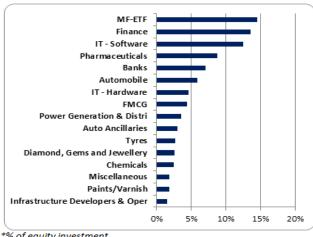


Period	3 Month	6 Month	1 Year	2 Year	Inception
Fund Return	1.0%	2.1%	14.6%	16.9%	13.7%
Benchmark	0.4%	0.6%	9.8%	13.8%	9.3%

Benchmark: 20% Nifty +80% Crisil Composite Bond Fund Index

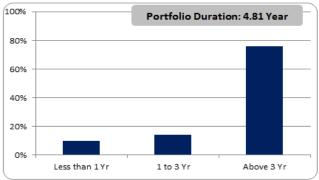
- Returns less than or equal to one year are absolute returns. Return greater than one year are in term of compounded annualised growth rate (CAGR).
- Past Performance is not indicative of future performance.

#### Sector Allocation



<sup>\*%</sup> of equity investment

#### Fixed Income Portfolio Maturity

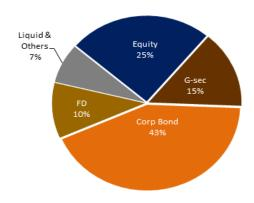


<sup>\*%</sup> of fixed income investment

#### Asset Allocation Pattern

Equity and Equity related Instruments	0% - 30%
Debt and Money market Instruments	70% - 100%

#### **Asset Allocation**

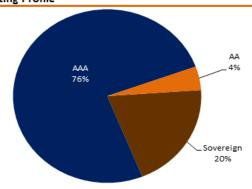


Top 10 Equity Portfolio

Weight (%)
14%
6%
5%
5%
4%
3%
3%
3%
3%
3%

<sup>\* %</sup> of equity investment

#### **Debt Rating Profile**



<sup>\* %</sup> of fixed income investment



#### **Group Growth Fund**

\*Fund Fact Sheet as on 31st August 2015.

#### **Fund Objective**

To provide equity exposure targeting higher returns in the long term. To provide blend of capital appreciation by predominantly investing in equities of blue chip companies and fixed return by investing in debt & money market instruments.

#### **Fund Information**

SFIN No.	ULGF00105/09/11GFGrowth147		
Launch Date	25-Jan-13		
Face Value	10		
Risk Profile	High		

#### NAV (Net Asset Value)

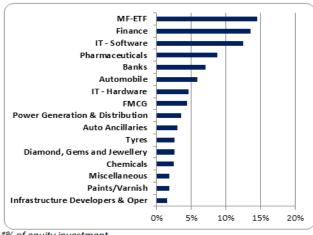


Period	3 Month	6 Month	1 Year	2 Year	Inception
Fund Return	0.1%	0.7%	14.5%	21.1%	16.6%
Benchmark	-1.0%	-2.2%	7.4%	15.7%	9.9%

Benchmark: 40% Nifty +60% Crisil Composite Bond Fund Index

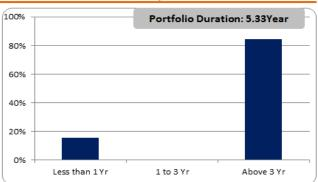
- Returns less than or equal to one year are absolute returns. Return greater than one year are in term of compounded annualised growth rate (CAGR).
- Past Performance is not indicative of future performance.

#### Sector Allocation



<sup>\*%</sup> of equity investment

#### **Fixed Income Portfolio Maturity**

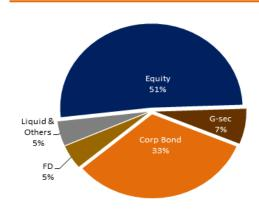


<sup>\* %</sup> of fixed income investment

#### Asset Allocation Pattern

Equity and Equity related Instruments	20% - 60%
Debt and Money market Instruments	40% - 80%

# Asset Allocation

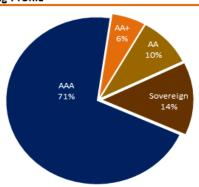


**Top 10 Equity Portfolio** 

Name of Stock*	Weight (%)
BANKBEES	14%
HCLTECH	6%
MARUTI	5%
CMC	5%
HINDUNILVR	4%
HDFC	3%
MINDTREE	3%
AMARAJABAT	3%
ABBOTINDIA	3%
CHOLAFIN	3%

<sup>\* %</sup> of equity investment

#### **Debt Rating Profile**



 $^{st}$ % of fixed income investment



# **Disclaimer:**

- 1. In ULIP, the investment risk in investment portfolio is borne by the policyholder.
- 2. Unit Linked Life Insurance products are different from the traditional insurance products and are subject to the risk factors.
- 3. Premium paid in unit linked policies are subject to investment risks associated with capital markets and NAVs of the units may go up or down based on the performance of fund and factors influencing the capital market and the insured is responsible for his/her decisions.
- 4. Edelweiss Tokio Life Insurance Co. Ltd. is only the name of the insurance company and the various products/ various funds under the products offered are only the names of the unit linked life insurance contract/funds and does not in any way indicate the quality of the contract, its future prospects or returns.
- 5. Please know the associated risks and the applicable charges, from your Insurance agent or the intermediary or policy document of the insurer.
- 6. The content of the market commentary including overview of the economy and market outlook is meant for providing information in as simplistic a form as possible to the existing customers of the Company. The same should not be construed to be recommendatory in nature and hence readers are not expected to take any action based on it without obtaining appropriate advice from their trusted advisors.

Registered and corporate office:

#### Edelweiss Tokio Life Insurance Company Limited

Corporate Identity Number: U66010MH2009PLC197336 | IRDAI Regn. No.: 147 Edelweiss House, Off CST Road, Kalina, Mumbai 400098

Tel. No.: +91 22 4088 6015 | Fax No.: +91 22 4342 8161 | Email : care@edelweisstokio.in | www.edelweisstokio.in

Insurance is the subject matter of the solicitation. For more details on Risk Factors, Terms & Conditions, please read the sales brochure carefully before concluding a sale. Flower & Edelweiss are trademarks of Edelweiss Financial Services Limited; Tokio is Trademark of Tokio Marine Holdings Inc. and used by Edelweiss Tokio Life Insurance Co. Ltd. under license

#### BEWARE OF SPURIOUS PHONE CALLS AND FICTITIOUS/FRAUDULENT OFFERS

IRDAI clarifies to public that

- IRDAI or its officials do not involve in activities like sale of any kind of insurance or financial products nor invest premiums.
- IRDAI does not announce any bonus. Public receiving such phone calls are requested to lodge a police complaint along with details of phone call, number.



#### **DISCLAIMERS for S&P CNX Nifty Index**

"Standard and Poor's Financial Services LLC ("S&P"), is a Delaware limited liability company and amongst other things, is engaged in the business of developing, constructing, compiling, computing and maintaining various equity Indices that are recognized worldwide as benchmarks for U.S. stock market performance. "Standard & Poor's®" and "S&P®" are trademarks of S&P and have been licensed for use by India Index Services & Products Limited in connection with the S&P CNX Nifty Index. IISL may further license the S&P trademarks to third Parties, and has sublicensed such marks to (Name of Licensee) in connection with the S&P CNX Nifty Index and [the Product]. The S&P CNX Nifty Index is not compiled, calculated or distributed by Standard & Poor's and Standard & Poor's makes no representation regarding the advisability of investing in Product(s)s that utilize S&P CNX Nifty Index as a component thereof, including [the Product]."

"The Product (s) are not sponsored, endorsed, sold or promoted by India Index Services & Products Limited ("IISL") or Standard and Poor's Financial Services LLC ("S&P"). Neither IISL nor S&P makes any representation or warranty, express or implied, to the owners of the Product(s) or any member of the public regarding the advisability of investing in securities generally or in the Product(s) particularly or the ability of the S&P CNX Nifty Index to track general stock market performance in India. The relationship of S&P and IISL to (Name of Licensee) is only in respect of the licensing of certain trademarks and trade names of their Index which is determined, composed and calculated by IISL without regard to the (Name of Licensee) or the Product(s). Neither S&P nor IISL has any obligation to take the needs of the (Name of Licensee) or the owners of the Product(s) into consideration in determining, composing or calculating the S&P CNX Nifty Index. Neither S&P nor IISL is responsible for or has participated in the determination of the timing of, prices at, or quantities of the Product(s) to be issued or in the determination or calculation of the equation by which the Product(s) is to be converted into cash. Neither IISL nor S&P has any obligation or liability in connection with the administration, marketing or trading of the Product(s)".

"S&P and IISL do not guarantee the accuracy and/or the completeness of the S&P CNX Nifty Index or any data included therein and they shall have no liability for any errors, omissions, or interruptions therein. Neither S&P nor IISL makes any warranty, express or implied, as to results to be obtained by (Name of Licensee), owners of the Product(s), or any other person or entity from the use of the S&P CNX Nifty Index or any data included therein. IISL and S&P make no express or implied warranties, and expressly disclaim all warranties of merchantability or fitness for a particular purpose or use with respect to the Index or any data included therein. Without limiting any of the foregoing, IISL and S&P expressly disclaim any and all liability for any damages or losses arising out of or related to the Product(s)s, including any and all direct, special, punitive, indirect, or consequential damages (including lost profits), even if notified of the possibility of such damages.

# DISCLAIMERS for CNX Midcap

The Product(s) are not sponsored, endorsed, sold or promoted by India Index Services & Products Limited ("IISL"). IISL does not make any representation or warranty, express or implied, to the owners of the Product(s) or any member of the public regarding the advisability of investing in securities generally or in the Product(s) particularly or the ability of the CNX Midcap Index to track general stock market performance in India. The relationship of IISL to the Issuer is only in respect of the licensing of certain trademarks and trade names of its Index which is determined, composed and calculated by IISL without regard to the Issuer or the Product(s). IISL does not have any obligation to take the needs of the Issuer or the owners of the Product(s) into consideration in determining, composing or calculating the CNX Midcap Index. IISL is not responsible for or has participated in the determination of the timing of, prices at, or quantities of the Product(s) to be issued or in the determination or calculation of the equation by which the Product(s) is to be converted into cash. IISL has no obligation or liability in connection with the administration, marketing or trading of the Product(s).

IISL do not guarantee the accuracy and/or the completeness of the CNX Midcap Index or any data included therein and they shall have no liability for any errors, omissions, or interruptions therein. IISL does not make any warranty, express or implied, as to results to be obtained by the Issuer, owners of the product(s), or any other person or entity from the use of the CNX Midcap Index or any data included therein. IISL makes no express or implied warranties, and expressly disclaim all warranties of merchantability or fitness for a particular purpose or use with respect to the index or any data included therein. Without limiting any of the foregoing, IISL expressly disclaim any and all liability for any damages or losses arising out of or related to the Products, including any and all direct, special, punitive, indirect, or consequential damages (including lost profits), even if notified of the possibility of such damages.

Registered and corporate office:

#### Edelweiss Tokio Life Insurance Company Limited

Corporate Identity Number: U66010MH2009PLC197336 | IRDAI Regn. No.: 147 Edelweiss House, Off CST Road, Kalina, Mumbai 400098

Tel. No.: +91 22 4088 6015 | Fax No.: +91 22 4342 8161 | Email : <u>care@edelweisstokio.in</u> | www.edelweisstokio.in

Insurance is the subject matter of the solicitation. For more details on Risk Factors, Terms & Conditions, please read the sales brochure carefully before concluding a sale. Flower & Edelweiss are trademarks of Edelweiss Financial Services Limited; Tokio is Trademark of Tokio Marine Holdings Inc. and used by Edelweiss Tokio Life Insurance Co. Ltd. under license

#### BEWARE OF SPURIOUS PHONE CALLS AND FICTITIOUS/FRAUDULENT OFFERS

IRDAI clarifies to public that

- IRDAI or its officials do not involve in activities like sale of any kind of insurance or financial products nor invest premiums.
- IRDAI does not announce any bonus. Public receiving such phone calls are requested to lodge a police complaint along with details of phone call, number.



#### CRISIL Disclaimer and Copyright Notice:

Each CRISIL Index (including, for the avoidance of doubt, its values and constituents) is the sole property of CRISIL Limited (*CRISIL*). No CRISIL Index may be copied, retransmitted or redistributed in any manner. While CRISIL uses reasonable care in computing the CRISIL Indices and bases its calculation on data that it considers reliable, CRISIL does not warrant that any CRISIL Index is error-free, complete, adequate or without faults. Anyone accessing and/or using any part of the CRISIL Indices does so subject to the condition that: (a) CRISIL is not responsible for any errors, omissions or faults with respect to any CRISIL Index or for the results obtained from the use of any CRISIL Index; (b) CRISIL does not accept any liability (and expressly excludes all liability) arising from or relating to their use of any part of CRISIL Indices."..

Registered and corporate office:

#### Edelweiss Tokio Life Insurance Company Limited

Corporate Identity Number: U66010MH2009PLC197336 | IRDAI Regn. No.: 147

Edelweiss House, Off CST Road, Kalina, Mumbai 400098

Tel. No.: +91 22 4088 6015 | Fax No.: +91 22 4342 8161 | Email : <u>care@edelweisstokio.in</u> | www.edelweisstokio.in

Insurance is the subject matter of the solicitation. For more details on Risk Factors, Terms & Conditions, please read the sales brochure carefully before concluding a sale. Flower & Edelweiss are trademarks of Edelweiss Financial Services Limited; Tokio is Trademark of Tokio Marine Holdings Inc. and used by Edelweiss Tokio Life Insurance Co. Ltd. under license

#### BEWARE OF SPURIOUS PHONE CALLS AND FICTITIOUS/FRAUDULENT OFFERS

IRDAI clarifies to public that

- IRDAI or its officials do not involve in activities like sale of any kind of insurance or financial products nor invest premiums.
- IRDAI does not announce any bonus. Public receiving such phone calls are requested to lodge a police complaint along with details of phone call, number.