



FUND FACT SHEET as of 31st January 2013



Bond Fund

*Fund Fact Sheet as on 31st Jan 2013.

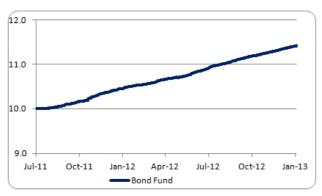
Fund Objective

To provide relatively safe and less volatile investment option mainly through debt instruments and accumulation of income through investment in fixed income securities.

Fund Information

SFIN No.	ULIF00317/08/11BONDFUND147			
Launch Date	28-Jul-11			
Face Value	10			
Risk Profile	Low to Medium			

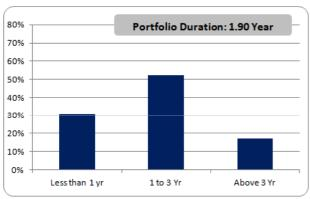
NAV (Net Asset Value)



Date	1 Month	3 Month	6 Month	1 Year	Inception
Fund Return	0.67%	2.05%	4.38%	9.04%	9.31%

[#] Returns less than or equal to one year are absolute returns. Return greater than one year are in term of compounded annualised growth rate (CAGR).

Fixed Income Portfolio Maturity

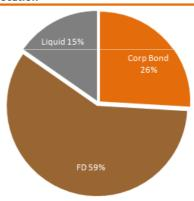


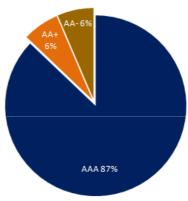
 $^{^{}st}$ % of fixed income investment

Asset Allocation Pattern

Equity and Equity related Instruments	Nil
Debt and Money market Instruments	100%

Asset Allocation





* % of fixed income investment

^{*} Past Performance is not indicative of future performance.



Money Market Fund

*Fund Fact Sheet as on 31st Jan 2013.

Fund Objective

To provide an option to deploy the funds in liquid and safe instruments so as to avoid market risk on a temporary basis.

Fund Information

SFIN No.	ULIF00425/08/11MONEYMARKET147		
Launch Date	25-Aug-11		
Face Value	10		
Risk Profile	Low		

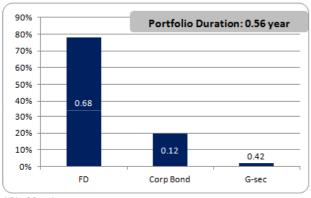
NAV (Net Asset Value)



Date	1 Month	3 Month	6 Month	1 Year	Inception
Fund Return	0.70%	2.16%	4.28%	8.89%	8.64%

[#] Returns less than or equal to one year are absolute returns. Return greater than one year are in term of compounded annualised growth rate (CAGR).

Asset Class Duration

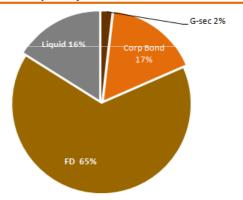


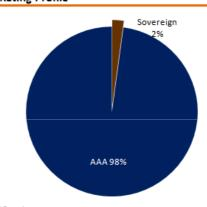
^{* %} of fixed income investment

Asset Allocation Pattern

Equity and Equity related Instruments	Nil
Debt and Money market Instruments	100%

Asset Allocation (Actual)





 $*\,\%$ of fixed income investment

^{*} Past Performance is not indicative of future performance.

Equity Large Cap Fund



Equity Large Cap Fund

*Fund Fact Sheet as on 31st Jan 2013.

Fund Objective

To provide high equity exposure targeting higher returns in the long term.

Fund Information

SFIN No.	ULIF00118/08/11EQLARGECAP147			
Launch Date	28-Jul-11			
Face Value	10			
Risk Profile	High			

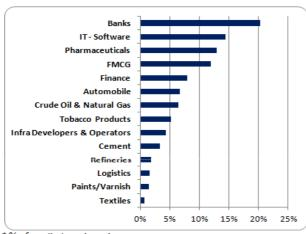
NAV (Net Asset Value)



Date	1 Month	3 Month	6 Month	1 Year	Inception
Fund Return	1.94%	6.27%	13.64%	19.43%	13.14%

[#] Returns less than or equal to one year are absolute returns. Return greater than one year are in term of compounded annualised growth rate (CAGR).

Sector Allocation

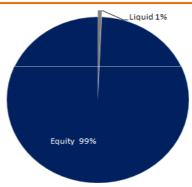


^{* %} of equity investment

Asset Allocation Pattern

Equity and Equity related Instruments	60% - 100%
Debt and Money market Instruments	0% - 40%

Asset Allocation



Top 10 Equity Portfolio

Name of Stock*	Weight (%)
DRREDDY	9%
TCS	8%
SBIN	6%
HINDUNILVR	5%
ITC	5%
ONGC	5%
KOTAKBANK	5%
HDFC	5%
LT	4%
M&M	4%

^{*%} of equity investment

^{*} Past Performance is not indicative of future performance.



Equity Top 250 Fund

*Fund Fact Sheet as on 31st Jan 2013.

Fund Objective

To provide equity exposure targeting higher returns (through long term capital gains).

Fund Information

SFIN No.	ULIF0027/07/11EQTOP250147		
Launch Date	20-Jul-11		
Face Value	10		
Risk Profile	High		

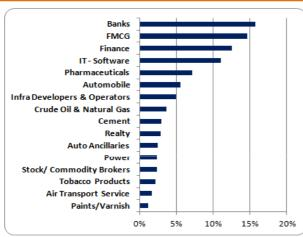
NAV (Net Asset Value)



Date	1 Month	3 Month	6 Month	1 Year	Inception
Fund Return	0.45%	6.96%	16.88%	18.82%	5.66%

[#] Returns less than or equal to one year are absolute returns. Return greater than one year are in term of compounded annualised growth rate (CAGR).

Sector Allocation

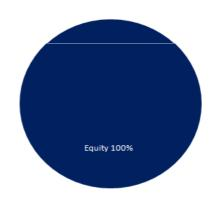


^{*%} of equity investment

Asset Allocation Pattern

Equity and Equity related Instruments	60% - 100%
Debt and Money market Instruments	0% - 40%

Asset Allocation



Top 10 Equity Portfolio

Name of Stock*	Weight (%)
M&M	6%
HDFC	6%
TCS	6%
HINDUNILVR	5%
LT	5%
DRREDDY	5%
COLPAL	3%
ONGC	3%
INDIABULLS	2%
HCLTECH	2%

^{* %} of equity investment

^{*} Past Performance is not indicative of future performance.



Managed Fund

*Fund Fact Sheet as on 31st Jan 2013.

Fund Objective

This fund uses the expertise of the company fund manager to decide on the asset allocation between Equity and Debt / Money market instruments along with stock selection.

Fund Information

SFIN No.	ULIF00618/08/11MANAGED147		
Launch Date	03-Aug-11		
Face Value	10		
Risk Profile	Medium		

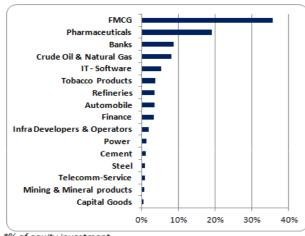
NAV (Net Asset Value)



Date	1 Month	3 Month	6 Month	1 Year	Inception
Fund Return	0.21%	2.93%	6.24%	11.28%	9.34%

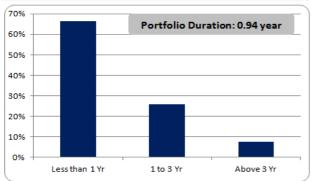
[#] Returns less than or equal to one year are absolute returns. Return greater than one year are in term of compounded annualised growth rate (CAGR).

Sector Allocation



^{*%} of equity investment

Fixed Income Portfolio Maturity

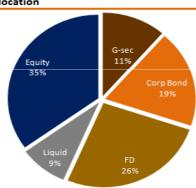


^{* %} of fixed income investment

Asset Allocation Pattern

Equity and Equity related Instruments	0% - 40%
Debt and Money market Instruments	60% - 100%

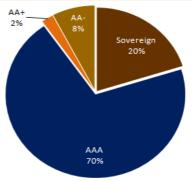
Asset Allocation



Top 10 Equity Portfolio

Name of Stock*	Weight (%)
GSKCONS	7%
OIL	6%
LUPIN	6%
MARICO	6%
HINDUNILVR	6%
COLPAL	6%
GLAXO	6%
CADILAHC	6%
GODREJCP	6%
NESTLEIND	5%

^{*%} of equity investment



* % of fixed income investment

^{*} Past Performance is not indicative of future performance.



Price Earning Based Fund

*Fund Fact Sheet as on 31st Jan 2013.

Fund Objective

To provide a platform to make asset allocation between Equity and Debt / Money market instruments depending on the Nifty index P/E ratio.

Fund Information

SFIN No.	ULIF00526/08/11PEBASED147		
Launch Date	22-Jul-11		
Face Value	10		
Risk Profile	Medium to High		

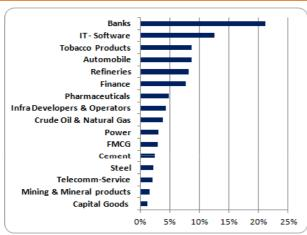
NAV (Net Asset Value)



Date	1 Month	3 Month	6 Month	1 Year	Inception
Fund Return	1.31%	4.58%	10.21%	13.06%	14.86%

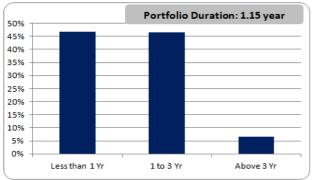
[#] Returns less than or equal to one year are absolute returns. Return greater than one year are in term of compounded annualised growth rate (CAGR).

Sector Allocation



^{*%} of equity investment

Fixed Income Portfolio Maturity

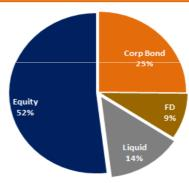


^{* %} of fixed income investment

Asset Allocation Pattern

Equity and Equity related Instruments	0%-100%
Debt and Money market Instruments	0%-100%

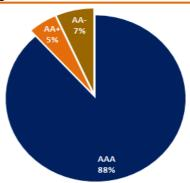
Asset Allocation



Top 10 Equity Portfolio

Name of Stock*	Weight (%)
ITC	9%
RELIANCE	8%
ICICIBANK	7%
INFOSYSTCH	7%
HDFC	7%
HDFCBANK	6%
LT	4%
TCS	4%
SBIN	3%
ONGC	3%

^{*%} of equity investment



* % of fixed income investment

^{*} Past Performance is not indicative of future performance.



Disclaimer:

- 1. In ULIP, the investment risk in investment portfolio is borne by the policyholder.
- 2. Unit Linked Life Insurance products are different from the traditional insurance products and are subject to the risk factors.
- 3. Premium paid in unit linked policies are subject to investment risks associated with capital markets and NAVs of the units may go up or down based on the performance of fund and factors influencing the capital market and the insured is responsible for his/her decisions.
- 4. Edelweiss Tokio Life Insurance Co. Ltd. is only the name of the insurance company and the various products/ various funds under the products offered are only the names of the unit linked life insurance contract/funds and does not in any way indicate the quality of the contract, its future prospects or returns.
- Please know the associated risks and the applicable charges, from your Insurance agent or 5. the intermediary or policy document of the insurer.

Registered and corporate office: