








**FUND FACT SHEET** 

as of 30<sup>th</sup> April 2013










Edelweiss



Edelweiss Tokio Life-Wealth Accumulation (Comprehensive Cover) Unit Linked Insurance Plan











# **Bond Fund**

### \*Fund Fact Sheet as on 30th Apr 2013.

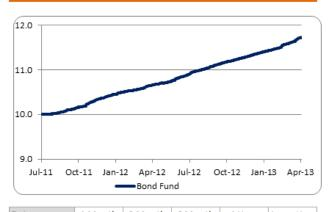
# **Fund Objective**

To provide relatively safe and less volatile investment option mainly through debt instruments and accumulation of income through investment in fixed income securities.

# **Fund Information**

SFIN No.	ULIF00317/08/11BONDFUND147
Launch Date	28-Jul-11
Face Value	10
Risk Profile	Low to Medium

### NAV (Net Asset Value)



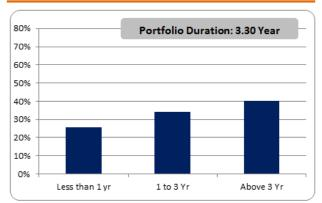
 Date
 1 Month
 3 Month
 6 Month
 1 Year
 Inception

 Fund Return
 1.14%
 2.78%
 4.89%
 9.97%
 9.46%

# Returns less than or equal to one year are absolute returns. Return greater than one year are in term of compounded annualised growth rate (CAGR).

\* Past Performance is not indicative of future performance.

# **Fixed Income Portfolio Maturity**

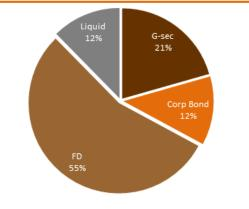


\* % of fixed income investment

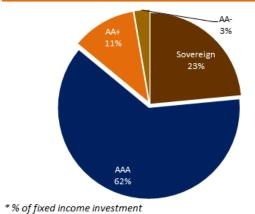
# Asset Allocation Pattern

Equity and Equity related Instruments	Nil
Debt and Money market	100%
Instruments	

#### Asset Allocation



# **Debt Rating Profile**





# Money Market Fund

\*Fund Fact Sheet as on 30th Apr 2013.

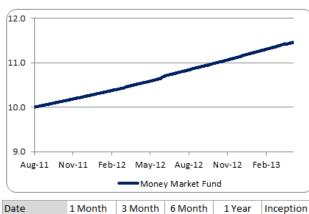
# **Fund Objective**

To provide an option to deploy the funds in liquid and safe instruments so as to avoid market risk on a temporary basis.

## **Fund Information**

SFIN No.	ULIF00425/08/11MONEYMARKET147
Launch Date	25-Aug-11
Face Value	10
Risk Profile	Low

#### NAV (Net Asset Value)



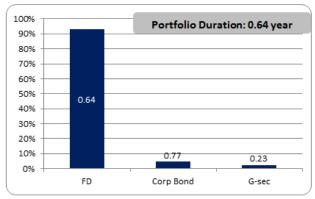
 Date
 1 Month
 3 Month
 6 Month
 1 Year
 Inception

 Fund Return
 0.68%
 2.06%
 4.26%
 8.96%
 8.50%

# Returns less than or equal to one year are absolute returns. Return greater than one year are in term of compounded annualised growth rate (CAGR).

\* Past Performance is not indicative of future performance.

#### **Asset Class Duration**

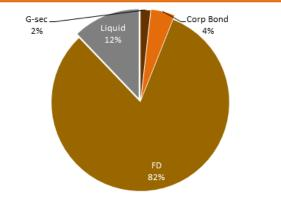


\* % of fixed income investment

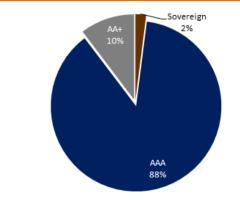
### Asset Allocation Pattern

Equity and Equity related Instruments	Nil
Debt and Money market	100%
Instruments	

### Asset Allocation (Actual)



### **Debt Rating Profile**



\* % of fixed income investment



# **Equity Large Cap Fund**

\*Fund Fact Sheet as on 30th Apr 2013.

#### **Fund Objective**

To provide high equity exposure targeting higher returns in the long term.

### Fund Information

SFIN No.	ULIF00118/08/11EQLARGECAP147
Launch Date	28-Jul-11
Face Value	10
Risk Profile	High

# NAV (Net Asset Value)

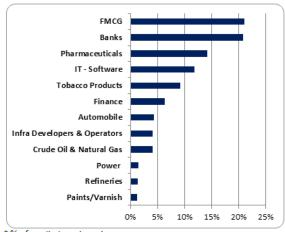


# Returns less than or equal to one year are absolute returns. Return greater

than one year are in term of compounded annualised growth rate (CAGR).

\* Past Performance is not indicative of future performance.

# Sector Allocation

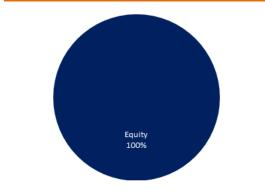


\*% of equity investment

### Asset Allocation Pattern

Equity and Equity related Instruments	60% - 100%
Debt and Money market Instruments	0% - 40%

# Asset Allocation



### **Top 10 Equity Portfolio**

Name of Stock*	Weight (%)
HINDUNILVR	9%
ITC	9%
ICICIBANK	8%
SUNPHARMA	6%
TCS	6%
LT	4%
M&M	4%
GSKCONS	4%
SBIN	3%
LUPIN	3%

\* % of equity investment



# Equity Top 250 Fund

# \*Fund Fact Sheet as on 30 Apr 2013.

#### **Fund Objective**

To provide equity exposure targeting higher returns (through long term capital gains).

### **Fund Information**

SFIN No.	ULIF0027/07/11EQTOP250147
Launch Date	20-Jul-11
Face Value	10
Risk Profile	High

#### NAV (Net Asset Value)

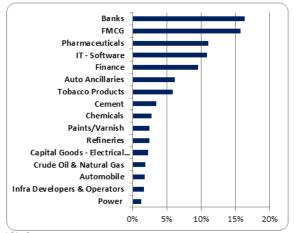


 Fund Return
 3.78%
 -0.85%
 6.06%
 12.23%
 4.29%

 # Returns less than or equal to one year are absolute returns. Return greater

than one year are in term of compounded annualised growth rate (CAGR). \* Past Performance is not indicative of future performance.

#### Sector Allocation

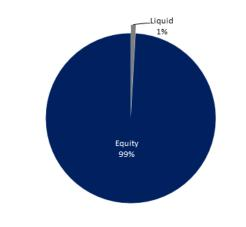


\* % of equity investment

# Asset Allocation Pattern

Equity and Equity related Instruments	60% - 100%
Debt and Money market	0% - 40%
Instruments	070 - 4070

### Asset Allocation



### **Top 10 Equity Portfolio**

Name of Stock*	Weight (%)
ITC	6%
TCS	5%
HINDUNILVR	5%
ICICIBANK	4%
AMARAJABAT	4%
SUNPHARMA	4%
MADRASCEM	3%
PIDILITIND	3%
LUPIN	3%
RELIANCE	2%

\* % of equity investment



# **Managed Fund**

#### \*Fund Fact Sheet as on 30th Apr 2013.

#### **Fund Objective**

This fund uses the expertise of the company fund manager to decide on the asset allocation between Equity and Debt / Money market instruments along with stock selection.

### **Fund Information**

SFIN No.	ULIF00618/08/11MANAGED147
Launch Date	03-Aug-11
Face Value	10
Risk Profile	Medium

#### NAV (Net Asset Value)



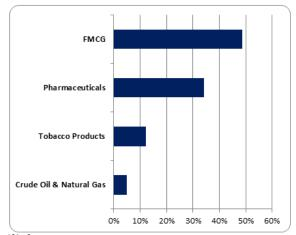
 Fund Return
 1.86%
 2.09%
 5.09%
 10.54%
 9.08%

 # Returns less than or equal to one year are absolute returns. Return greater

than one year are in term of compounded annualised growth rate (CAGR).

\* Past Performance is not indicative of future performance.

#### Sector Allocation



\*% of equity investment

#### **Fixed Income Portfolio Maturity**

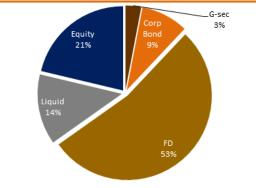


\* % of fixed income investment

### Asset Allocation Pattern

Equity and Equity related Instruments	0% - 40%
Debt and Money market	60% - 100%
Instruments	0070 - 10070

#### Asset Allocation

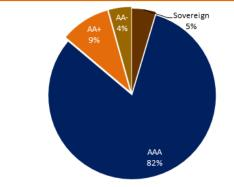


### **Top 10 Equity Portfolio**

Name of Stock*	Weight (%)
COLPAL	13%
DABUR	12%
ІТС	12%
MARICO	12%
GSKCONS	11%
WOCKPHARMA	11%
SUNPHARMA	8%
DRREDDY	5%
LUPIN	5%
OIL	5%

\*% of equity investment

# Debt Rating Profile



\* % of fixed income investment



# **Price Earning Based Fund**

### \*Fund Fact Sheet as on 30th Apr 2013.

#### **Fund Objective**

To provide a platform to make asset allocation between Equity and Debt / Money market instruments depending on the Nifty index P/E ratio.

#### **Fund Information**

SFIN No.	ULIF00526/08/11PEBASED147
Launch Date	22-Jul-11
Face Value	10
Risk Profile	Medium to High

#### NAV (Net Asset Value)



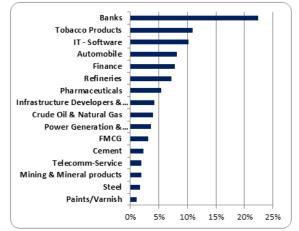
 Fund Return
 2.82%
 0.52%
 5.13%
 12.69%
 12.54%

 # Returns less than or equal to one year are absolute returns. Return greater

than one year are in term of compounded annualised growth rate (CAGR).

\* Past Performance is not indicative of future performance.

#### Sector Allocation



\* % of equity investment

## **Fixed Income Portfolio Maturity**

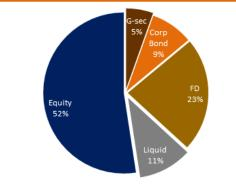


\* % of fixed income investment

#### Asset Allocation Pattern

Equity and Equity related Instruments	0%-100%
Debt and Money market Instruments	0%-100%

### Asset Allocation

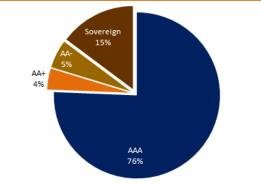


### **Top 10 Equity Portfolio**

Name of Stock*	Weight (%)
ІТС	11%
ICICIBANK	7%
HDFC	7%
RELIANCE	7%
HDFCBANK	6%
INFOSYSTCH	6%
LT	4%
TCS	4%
HINDUNILVR	3%
SBIN	3%

\* % of equity investment

# **Debt Rating Profile**



\* % of fixed income investment



# **Disclaimer:**

- 1. In ULIP, the investment risk in investment portfolio is borne by the policyholder.
- 2. Unit Linked Life Insurance products are different from the traditional insurance products and are subject to the risk factors.
- 3. Premium paid in unit linked policies are subject to investment risks associated with capital markets and NAVs of the units may go up or down based on the performance of fund and factors influencing the capital market and the insured is responsible for his/her decisions.
- 4. Edelweiss Tokio Life Insurance Co. Ltd. is only the name of the insurance company and the various products/ various funds under the products offered are only the names of the unit linked life insurance contract/funds and does not in any way indicate the quality of the contract, its future prospects or returns.
- 5. Please know the associated risks and the applicable charges, from your Insurance agent or the intermediary or policy document of the insurer.

Registered and corporate office:

**Edelweiss Tokio Life Insurance Company Limited** 

Edelweiss House, Off CST Road, Kalina, Mumbai 400098 Tel: +91 22 4088 6015 Regd No. 147.

📲 Toll Free : 1800 2121212 🛛 🚔 Email : care@edelweisstokio.in 🔍 Visit us at www.edelweisstokio.in

Insurance is the subject matter of solicitation. For more details on Risk Factors, Terms & Conditions, please read the sales brochure carefully before concluding a sale