



FUND FACT SHEET as of 31st August 2013



## **Bond Fund**

\*Fund Fact Sheet as on 31st Aug 2012.

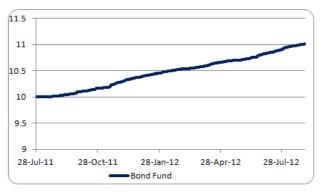
# Fund Objective

To provide relatively safe and less volatile investment option mainly through debt instruments and accumulation of income through investment in fixed income securities.

### **Fund Information**

SFIN No.	ULIF00317/08/11BONDFUND147		
Launch Date	28-Jul-11		
Face Value	10		
Risk Profile	Low to Medium		

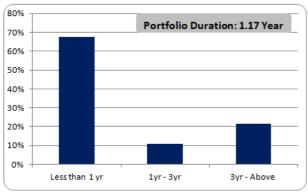
## NAV (Net Asset Value)



Date	1 Month	3 Month	6 Month	1 Year	Inception
Fund Return	0.72%	2.78%	4.56%	9.86%	9.19%

<sup>#</sup> Returns less than or equal to one year are absolute returns.Return greater than one year are in term of compounded annualised growth rate (CAGR).

## Fixed Income Portfolio Maturity

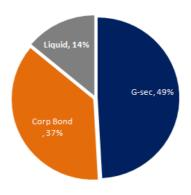


<sup>\* %</sup> of fixed income invetment

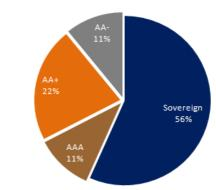
## **Asset Allocation Pattern**

Equity and Equity related Instruments	Nil
Debt and Money market Instruments	100%

### **Asset Allocation**



## **Debt Rating Profile**



\* % of fixed income invetment



## **Money Market Fund**

\*Fund Fact Sheet as on 31st Aug 2012.

### **Fund Objective**

To provide an option to deploy the funds in liquid and safe instruments so as to avoid market risk on a temporary basis.

#### **Fund Information**

SFIN No.	ULIF00425/08/11MONEYMARKET147		
Launch Date	25-Aug-11		
Face Value	10		
Risk Profile	Low		

### NAV (Net Asset Value)



# Returns less than or equal to one year are absolute returns.Return greater than one year are in term of compounded annualised growth rate (CAGR).

4.58%

2.47%

# Fixed Income Portfolio Maturity

**Fund Return** 

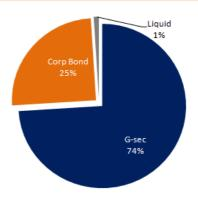


<sup>\*%</sup> of fixed income invetment

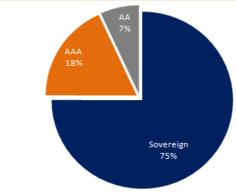
#### **Asset Allocation Pattern**

Equity and Equity related Instruments	Nil
Debt and Money market	100%
Instruments	

### Asset Allocation (Actual)



## **Debt Rating Profile**



\* % of fixed income invetment



# **Equity Large Cap Fund**

\*Fund Fact Sheet as on 31st Aug 2012.

### **Fund Objective**

To provide high equity exposure targeting higher returns in the long term.

### **Fund Information**

SFIN No.	ULIF00118/08/11EQLARGECAP147		
Launch Date	28-Jul-11		
Face Value	10		
Risk Profile	High		

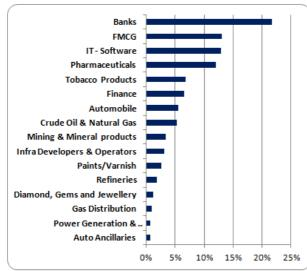
## NAV (Net Asset Value)



Date	1 Month	3 Month	6 Month	1 Year	Inception
Fund Return	1.55%	7.80%	3.40%	7.58%	6.49%

# Returns less than or equal to one year are absolute returns.Return greater than one year are in term of compounded annualised growth rate (CAGR).

#### **Sector Allocation**

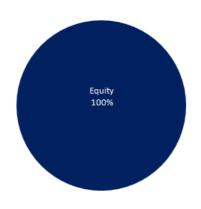


<sup>\* %</sup> of equity investment

## **Asset Allocation Pattern**

Equity and Equity related Instruments	60% - 100%
Debt and Money market	0% - 40%
Instruments	

#### **Asset Allocation**



**Top 10 Equity Portfolio** 

Name of Stock*	Weight (%)
TCS	9%
HDFCBANK	8%
SBIN	7%
HINDUNILVR	7%
ITC	7%
HDFC	6%
SUNPHARMA	5%
ONGC	4%
COALINDIA	3%
INFOSYSTCH	3%

<sup>\* %</sup> of equity investment



# **Equity Top 250 Fund**

\*Fund Fact Sheet as on 31st Aug 2012.

### **Fund Objective**

To provide equity exposure targeting higher returns (through long term capital gains).

### **Fund Information**

SFIN No.	ULIF0027/07/11EQTOP250147		
Launch Date	27/07/2011		
Face Value	10		
Risk Profile	High		

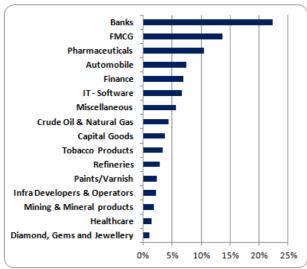
## NAV (Net Asset Value)



Date	1 Month	3 Month	6 Month	1 Year	Inception
Fund Return	2.60%	5.07%	0.37%	1.59%	-3.63%

<sup>#</sup> Returns less than or equal to one year are absolute returns.Return greater than one year are in term of compounded annualised growth rate (CAGR).

## Sector Allocation



<sup>\*%</sup> of equity investment

### **Asset Allocation Pattern**

Equity and Equity related Instruments	60% - 100%
Debt and Money market Instruments	0% - 40%

### **Asset Allocation**



**Top 10 Equity Portfolio** 

Name of Stock*	Weight (%)
HDFCBANK	5%
HDFC	5%
HINDUNILVR	5%
EICHERMOT	4%
NAUKRI	4%
HAVELLS	4%
J&KBANK	3%
FEDERALBNK	3%
ITC	3%
KARURVYSYA	3%

<sup>\*%</sup> of equity investment



# **Managed Fund**

\*Fund Fact Sheet as on 31st Aug 2012.

### **Fund Objective**

This fund uses the expertise of the company fund manager to decide on the asset allocation between Equity and Debt / Money market instruments along with stock selection.

#### **Fund Information**

SFIN No.	ULIF00618/08/11MANAGED147		
Launch Date	03-Aug-11		
Face Value	10		
Risk Profile	Medium		

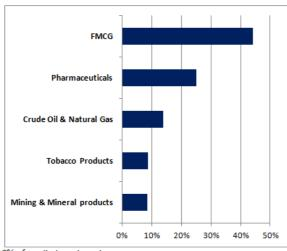
## NAV (Net Asset Value)



Date	1 Month	3 Month	6 Month	1 Year	Inception
Fund Return	1.66%	4.03%	4.68%	8.97%	8.39%

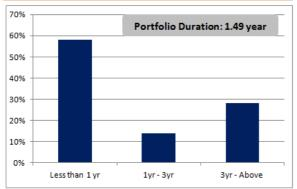
<sup>#</sup> Returns less than or equal to one year are absolute returns.Return greater than one year are in term of compounded annualised growth rate (CAGR).

#### Sector Allocation



<sup>\*%</sup> of equity investment

## Fixed Income Portfolio Maturity

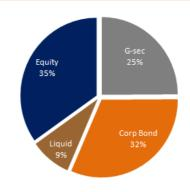


<sup>\* %</sup> of fixed income invetment

#### **Asset Allocation Pattern**

Equity and Equity related Instruments	0% - 40%
Debt and Money market Instruments	60% - 100%

#### **Asset Allocation**

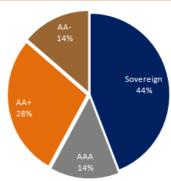


**Top 10 Equity Portfolio** 

Name of Stock*	Weight (%)
HINDUNILVR	15%
ITC	9%
SUNPHARMA	8%
COALINDIA	8%
ONGC	8%
GODREJCP	6%
GSKCONS	6%
MARICO	6%
NESTLEIND	6%
COLPAL	6%

<sup>\*%</sup> of equity investment

## **Debt Rating Profile**



\* % of fixed income invetment



# **Price Earning Based Fund**

\*Fund Fact Sheet as on 31st Aug 2012.

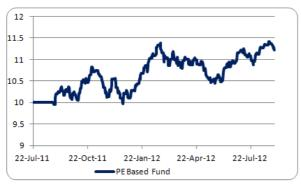
### **Fund Objective**

To provide a platform to make asset allocation between Equity and Debt / Money market instruments depending on the Nifty index P/E ratio.

#### **Fund Information**

SFIN No.	ULIF00526/08/11PEBASED147		
Launch Date	22-Jul-11		
Face Value	10		
Risk Profile	Medium to High		

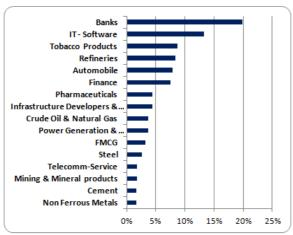
### NAV (Net Asset Value)



Date	1 Month	3 Month	6 Month	1 Year	Inception
Fund Return	0.71%	5.98%	1.19%	9.92%	10.91%

<sup>#</sup> Returns less than or equal to one year are absolute returns.Return greater than one year are in term of compounded annualised growth rate (CAGR).

#### **Sector Allocation**



<sup>\*%</sup> of equity invetment

### Fixed Income Portfolio Maturity

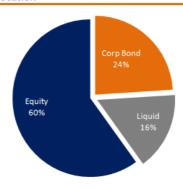


<sup>\*%</sup> of fixed income invetment

### **Asset Allocation Pattern**

Equity and Equity related Instruments	0%-100%
Debt and Money market Instruments	0%-100%

#### Asset Allocation

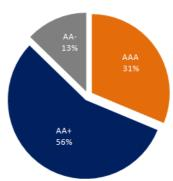


**Top 10 Equity Portfolio** 

Name of Stock	Weight (%)*
ITC	9%
RELIANCE	8%
INFOSYSTCH	7%
HDFC	7%
HDFCBANK	7%
ICICIBANK	6%
LT	4%
TCS	4%
HINDUNILVR	3%
ONGC	3%

<sup>\*%</sup> of equity investment

# Debt Rating Profile



<sup>\* %</sup> of fixed income invetment



# **Disclaimer:**

- In ULIP, the investment risk in investment portfolio is borne by the policyholder.
- Unit Linked Life Insurance products are different from the traditional insurance products and are subject to the risk factors.
- Premium paid in unit linked policies are subject to investment risks associated with capital markets and NAVs of the units may go up or down based on the performance of fund and factors influencing the capital market and the insured is responsible for his/her decisions.
- Edelweiss Tokio Life Insurance Co. Ltd. is only the name of the insurance company and the various products/ various funds under the products offered are only the names of the unit linked life insurance contract/funds and does not in any way indicate the quality of the contract, its future prospects or returns.
- Please know the associated risks and the applicable charges, from your Insurance agent or the intermediary or policy document of the insurer.

Registered and corporate office: